
TECKENTRUP | PROFESSIONAL

THE SECURITY DOORS Teckentrup security doors for all cases



WWW.TECKENTRUP.BIZ



Heavy-Duty - Security

Solutions for all Sectors

Steel Security doors

"Teckentrup" 62-1/2 SECURE 1 "Teckentrup" 62-1/2 SECURE 2 "Teckentrup" 62-1/2 SECURE 3 "Teckentrup" 62-1/2 SECURE 3+ "Teckentrup" 62-1/2 SECURE 4 "Teckentrup" 62-1/2 SECURE A "Teckentrup" 62-1/2 SECURE B

Design and Installation

For your individual demands	Page	26
Installation Options	Page	27
Technical data	Page	31

Pages 04 - 11

Pages 12 - 13 Pages 14 - 15 Pages 16 - 17 Pages 18 - 19 Pages 20 - 21 Pages 22 - 23 Pages 24 - 25

Dage	26
Page	27
Dage	31

MADE IN GERMANY

TECKENTRUP DOOR SOLUTIONS

Whether it's development, production or distribution, whether it's about the entire whole or about a small detail, for us, everything revolves around the decisive question: WHAT IS THE SOLUTION FOR YOU?

Because we are the specialist for fire protection, smoke protection, sound insulation and security doors, for industrial sectional doors, rolling shutters, folding doors, sliding doors and garage doors.

And we are **"Made in Germany"**. For more than 80 years, we have developed and produced our products exclusively in Germany. More than 900 employees at our locations in Verl and Großzöberitz create our high-quality products for you. All processes, from supply to production to commissioning and delivery, are based on the DIN EN ISO 9001 quality management system.



10.00

COMPREHENSIVE SERVICE

We provide custom solutions and comprehensive service to our customers, from project planning to installation to operating our products. Take a look for yourself.



Crossrail is the new high frequency, high capacity railway for London and the South East. The Elizabeth line will run from Reading and Heathrow in the west, through 42km of new tunnels under London to Shenfield and Abbey Wood in the east. Expected to serve around 200 million passengers a year, the railway will have 41 stations, of which, 10 are newly built and 30 upgraded.

In this large project Teckentrup supplied the steel doorsets for the railway stations Whitechapel, Liverpool Street Station, Farringdon, & Bond Street.

The key aspects of the project were providing compliant, certified product at large sizes that met the complex specification of pressure, fire, acoustics and security in a single product and the twin door solution development for the extreme acoustic requirements. Overcoming design challenges to achieve the right solution alongside managing the project at such a complex site were further noteworthy achievements.





AHAUS POLICE STATION

Very robust against "mechanical impacts", quick to lock, with a hatch and the option of looking into the entire cell from the outside - the requirements profile for a cell door is rather complex. The police station in Ahaus (North Rhine-Westphalia) shows how such high requirements are fulfilled. Since the summer of 2014, the 40,000-head municipality of Ahus on the German/Netherlands border has had a new police station.

The three-storey clinker construction is not only headquarters but also prison cells, and therefore rooms that mean unusual demands on doors: First, the construction elements have to be particularly robust. For that reason, the fitting technology, for instance, is made of robust stainless steel. As protection from the sudden opening of the door, a protection chain is used, and a quick-action lock with a sliding bolt is included in the equipment.

It is also important to be able to look into the cell. Instead of the cumbersome video technology, a spy hole is integrated in the door leaf in Ahaus to this end. The guards therefore have a 175-degree view of the cells. For the cases in which the door is not to be opened at all and the imprisoned person nevertheless needs to be looked after, the "communication hatch" is intended.









Burglary-resistant in accordance with ENV 1627/EN 1627 EN1522 LPS 1175/LPS 2081

HEAVY-DUTY – SECURITY STEEL SECURITY DOORS AND DOORSETS

Security and aesthetics are not mutually exclusive. Teckentrup insulated 62mm steel doorsets are heavy-duty products suitable for high traffic and exposed external, high wind locations, yet combine high grade design aesthetics.

At first sight, they seem rather innocuous. But when push comes to shove, they perform. And even resist armed assailants. This makes our security doors suitable for all risk areas. Our prison cell doors and bullet-proof doors top off our range in the area of danger protection.

Core Performance Characteristics

- EN1627 to RC4, LPS 1175 to SR4 Security Rating D10, LPS 2081 to Security Rating B
- Openings up to 4000mm x 4000mm
- Ballistic and prison versions available
- Polyester Powder Coat finishes in any RAL colour
- Available in a stainless-steel construction and with vision panel options
- Louvre Options
- 108 locking variants for single or multipoint, mechanical, electromechanical and access control locking
- Panic bars and push pads
- 52 cylinder variants
- Alarm contacts
- Vision panels
- Multiple frame profiles



1

TECHNICALLY PERFECT – SOLUTIONS FOR ALL SECTORS

SECURITY HARDWARE PERFORMANCE

Steel security rated doors are designed to withstand physical attack for varying periods of time, with a variety of attack tools. The longer the attack time, and the more aggressive the tools used, the higher the doors' performance rating.

Emergency Exit as per EN179 Panic Exit as per EN1125 They do not look unusual at first glance, but they are there when things get tough. And they can even keep armed intruders out. Our security doors are thus suitable for all high-risk areas. Our prison cell doors complete our range of doors for risk prevention..

Uses

- Security rooms in airports and train stations
- Police stations
- Banks, financial institutions
- Court buildings
- Safe rooms
- Police sections at large venues
- Private buildings with high security requirements (including ballistic
- Prisons and correctional facilities





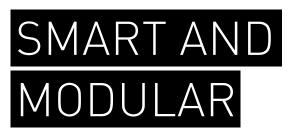


Teckentrup steel fire doors and doorsets have been tested to:

- European Security Standard EN1627 achieving RC2, RC3 & RC4 ratings
- Exova Security Standard STS202 achieving BR1, BR2 & BR3 ratings
- LPS 1175 Security rating A1-D10
- LPS 2081 Security rating A + B
- EN1634-1 achieving 120 minutes fire integrity and 60 minutes fire insulation
- European Standards EN1628 & 1629 for static and dynamic loading
- ISO12567-1 achieving a UD value of 1.1 W/m2/K°
- EN12207 for air permeability achieving Class 2/4* for a single and Class 1/3* for a double leaf door * Single point/Multi-point locking
- EN12208 for water tightness achieving Class 7A for a single and Class 6A for a double leaf door
- EN12210 for wind resistance achieving Class 3/5 for a single and Class 1/3 for a double leaf door
- A 62mm insulated door set, fitted with heavy duty 'KO' hinges has been tested to EN1191 for repeated opening and closing to C5 level – 200,000 cycles
- Pressure Load as per EN 12211



10



The modular system of the Teckentrup 62 doors.

Fives steps to your objective

Our 62er modular system has 400,000 combinations for you. However, what is more important is that all of your needs are met: Your dream door. The path there is very simple. First, you define the application area and the associated functionality, such as fire protection. Then we move on to the checklist: How is the rebate to be structured? What type of wall are we working with? What frame best fits your spatial situation? And last but not least: What special equipment is desired?





LPS 1175 Issue 8 Security Rating A1 (SR1) to D10 (SR4) LPS 2081 Security Rating A + B



BS EN 1627-1 Security rating RC2, RC3, RC4



BS EN 1522 Bullet proof rating FB4



Sertifire

BS EN 1634-1 achieving 120 minutes fire integrity and 60 minutes fire insulation



BS EN 1634-3 Smoke protection $\rm S_a$ / $\rm S_{_{200}}$



BS EN 10140 / EN 717 rating up to 44dB



BS EN 12211 pressure 7000Pa max



BS EN ISO 12567-1 achieving a UD value of 1.1 W/m2/K°



BS EN 179 & BS EN 1125 Panic functions

BS EN 12207 for air permeability achieving Class 2/4* for a single and Class 1/3* for a double leaf door * Single point/Multi-point locking

BS EN 12208 for water tightness achieving Class 7A for a single and Class 6A for a double leaf door

BS EN 12210 for wind resistance achieving Class 3/5 for a single and Class 1/3 for a double leaf door

A Teckentrup 62 insulated door set, fitted with heavy duty 'KO' hinges has been tested to BS EN 1191 for repeated opening and closing to C5 level – 200,000 cycles

All parameters subject to size restrictions and may require special equipment.





"TECKENTRUP" 62-1/2 SECURE 1

- 1- AND 2-LEAF
- THIN REBATE
- ALSO IN STAINLESS STEEL
- FOR INDOOR USE
- THERMAL INSULATION 1-LEAF: UD = 1,6 W/(m2k) / 2-LEAF: UD = 1,8 W/(m2k)

Size range

Modular dimension, 1-leaf:

Width: 500 – 1375 mm

Height: 500 – 2500 mm

Modular dimension, 2-leaf:

Width: 1000 - 2500 mm Height: 500 - 2500 mm

Installation in

- Masonry, min. 115 mm
- Concrete, min. 100 mm
- Clad steel and wooden supports F60

Additional equipment

Fire resistant up to EI_230

Sound insulation:

- 1-leaf: 44dB max. 1375 x 2500 mm Sound insulation:
- 2-leaf: 38dB max. 2750 x 2750 mm

Pressure load:

 up to max. 2000/1200 Pa² (single leaf/double leaf)

Door leaf

- Double-skinned (thin rebate)
- Door rebated on 3 sides
- Door leaf thickness: 62 mm
- Panel thickness: 1.0 mm
- Security bolt: per leaf at least 1

Surface

Door leaf and frame galvanised, powder-coated and primed

Frame

- Corner frame, 2.0 mm thick
- Door 3-leaf with circumferential seal
- Counter frame attached with exposed masonry installation
- Block frame

Special frame equipment

Counter frame, U frame or block frame

Special equipment

- Top door closer as per EN 1154
- Anti-panic function pursuant to EN179
- Anti-panic function pursuant to EN 1125 (double panic)



Fire-resistant as per EN 1634-1 (DIN 4102)



Sound-insulated as per EN 10140/ EN 717-1 up to RW 44 dB¹⁾



Burglary-resistant as per EN1627-1 according to LPS 1175 Issue 8 Security Rating A1



Pressure-resistant as per BS EN 12211 pressure 2000 Pa max





"TECKENTRUP" 62-1/2 SECURE 2

- BULLET-PROOF AS PER DIN EN 1522 (FB4)
- THIN REBATE
- ALSO IN STAINLESS STEEL
- FOR INDOOR USE
- THERMAL INSULATION 1-LEAF: UD = 1,6 W/(m2k) / 2-LEAF: UD = 1,8 W/(m2k)

Size range

Modular dimension, 1-leaf:

Width: 500 - 1500 mm Height: 2000 - 3000 mm

Modular dimension, 2-leaf:

Width: 1284 – 3000 mm Height: 1967 – 3000 mm

Installation in

- Masonry, min. 115 mm
- Concrete, min. 100 mm
- Clad steel and wooden supports F60

Additional equipment

Fire resistant up to EI_290

Sound insulation:

- 1-leaf: 37dB max. 3000 x 3000 mm Sound insulation:
- 2-leaf: 38dB max. 3000 x 3000 mm

Pressure load:

Fire-resistant

as per EN 1634-1 (DIN 4102)

up to max. 2000/1200 Pa²¹
 (single leaf/double leaf)

Door leaf

- Double-skinned (thin rebate)
- Door rebated on 3 sides
- Door leaf thickness: 62 mm
- Panel thickness: 1.0 mm
- Security bolt: per leaf at least 1

Surface

Door leaf and frame galvanised, powder-coated and primed

Special equipment

- Installed with Mico Tindall security lock (double leaf)
- Installed with KFV security lock (single leaf)
- Three point locking system on single and double leaf
- Top door closer as per EN 1154
- Anti-panic function pursuant to EN179
- Anti-panic function pursuant to EN 1125 (double panic)

Frame

- Corner frame, 2.0 mm thick
- Door 3-leaf with circumferential seal
- Counter frame attached with exposed masonry installation
- Block frame

Special frame equipment

Counter frame, U frame or block frame



Sound-insulated as per EN 10140/ EN 717-1 up to RW 38 dB¹¹



Burglary-resistant as per EN1627-1 according to LPS 1175 Issue 8 Security Rating A1



Pressure-resistant as per BS EN 12211 pressure 2000 Pa max





"TECKENTRUP" 62-1/2 SECURE 3

- BULLET-PROOF AS PER DIN EN 1522 (FB4)
- THIN REBATE
- ALSO IN STAINLESS STEEL
- FOR INDOOR USE
- THERMAL INSULATION 1-LEAF: UD = 1,6 W/(m2k) / 2-LEAF: UD = 1,8 W/(m2k)

Size range

Modular dimension, 1-leaf:

Width: 500 - 1500 mm

Height: 2000 - 4167 mm

Modular dimension, 2-leaf:

Width: 1000 - 4134 mm Height: 2000 - 4167 mm

Installation in

- Masonry, min. 115 mm
- Concrete, min. 100 mm
- Clad steel and wooden supports F60

Additional equipment

Fire resistant up to El₂60 / E120 (Certifier)

Sound insulation:

1-leaf: 42dB max. 1500 x 3000 mm: 41dB max. 1750 x 3500 mm

Sound insulation:

 2-leaf: 41dB max. 3000 x 3000 mm; 40dB max. 3750 x 3750 mm

Pressure load:

Fire-resistant

(DIN 4102)

as per EN 1634-1

up to 7000 Pa max²

Door leaf

- Double-skinned (thin rebate)
- Door rebated on 3 sides
- Door leaf thickness: 62 mm
- Panel thickness: 1.0 mm

Surface

Door leaf and frame galvanised, powder-coated and primed

Special equipment

- Installed with Mico Tindall security locking system
- Installed with Surelock McGill security locking system
- Up to five point locking system
- Top door closer as per EN 1154
- Anti-panic function pursuant to EN179
- Anti-panic function pursuant to EN 1125 (double panic)

Frame

- Corner frame, 2.0 mm thick
- Door 3-leaf with circumferential seal
- Counter frame attached with exposed masonry installation
- Block frame attached with special SR3 fastenings with M12 VA cylinder head screw

Special frame equipment

Counter frame, U frame or block frame



Sound-insulated as per EN 10140/ EN 717-1 up to RW 42 dB¹⁾



۵

according to LPS 1175 Issue 7 Security Rating 3¹⁾



as per BS EN 1221 pressure 7000Pa max





Burglary-resistant



"TECKENTRUP" 62-1/2 SECURE 3+

- BULLET-PROOF AS PER DIN EN 1522 (FB4)
- THIN REBATE
- ALSO IN STAINLESS STEEL
- FOR INDOOR USE
- THERMAL INSULATION 1-LEAF: UD = 1,6 W/(m2k) / 2-LEAF: UD = 1,8 W/(m2k)

Size range

Modular dimension, 1-leaf:

Width: 500 – 1500 mm Height: 2000 - 4167 mm

Modular dimension, 2-leaf:

Width: 1000 - 4134 mm Height: 2000 - 4167 mm

Installation in

- Masonry, min. 115 mm
- Concrete, min. 100 mm
- Clad steel and wooden supports F60

Additional equipment

Fire resistant up to El₂60 / E120 (Certifier)

Sound insulation:

1-leaf: 42dB max. 1500 x 3000 mm; 41dB max. 1750 x 3500 mm

Sound insulation:

 2-leaf: 41dB max. 3000 x 3000 mm; 40dB max. 3750 x 3750 mm

Pressure load:

Ń

Fire-resistant

(DIN 4102)

as per EN 1634-1

up to 7000 Pa max²¹

Door leaf

- Double-skinned (thin rebate)
- Door rebated on 3 sides
- Door leaf thickness: 62 mm
- Panel thickness: 1.0 mm

Surface

Door leaf and frame galvanised, powder-coated and primed

Special equipment

- Installed with Mico Tindall security locking system
- Installed with Surelock McGill security locking system
- Up to five point locking system
- Top door closer as per EN 1154
- Anti-panic function pursuant to EN179
- Anti-panic function pursuant to EN 1125 (double panic)

Frame

- Corner frame, 2.0 mm thick
- Door 3-leaf with circumferential seal
- Counter frame attached with exposed masonry installation
- Block frame attached with special SR3 fastenings with M12 VA cylinder head screw

Special frame equipment

Counter frame, U frame or block frame





Burglary-resistant according to LPS 1175 Issue 7 Security Rating 3¹⁾



as per BS EN 1221 pressure 7000Pa max





Sound-insulated as per EN 10140/ EN 717-1 up to RW 42 dB¹⁾

Pressure-resistant



"TECKENTRUP" 62-1/2 SECURE 4

- BULLET-PROOF AS PER DIN EN 1522 (FB4)
- THIN REBATE
- ALSO IN STAINLESS STEEL
- FOR INDOOR USE
- THERMAL INSULATION 1-LEAF: UD = 1,6 W/(m2k) / 2-LEAF: UD = 1,8 W/(m2k)

Size range

Modular dimension, 1-leaf:

Width: 500 – 1500 mm

Height: 2000 – 4167 mm

Modular dimension, 2-leaf:

Width: 1000 - 4134 mm Height: 2000 - 4167 mm

Installation in

- Masonry, min. 115 mm
- Concrete, min. 100 mm
- Clad steel and wooden supports F60

Additional equipment

Fire resistant up to $EI_260 / E120$ (Certifier)

Sound insulation:

 1-leaf: 42dB max. 1500 x 3000 mm; 41dB max. 1750 x 3500 mm

Sound insulation:

 2-leaf: 41dB max. 3000 x 3000 mm; 40dB max. 3750 x 3750 mm

Pressure load:

up to max 7000 Pa²¹

Door leaf

- Double-skinned (thin rebate)
- Door rebated on 3 sides
- Door leaf thickness: 62 mm
- Panel thickness: 1.0 mm or 1.5 mm

Surface

Door leaf and frame galvanised, powder-coated and primed

Special equipment

- Installed with Mico Tindall security locking system
- Installed with Surelock McGill security locking system
- Up to five point locking system
- Top door closer as per EN 1154
- Anti-panic function pursuant to EN179
- Anti-panic function pursuant to EN 1125 (double panic)

Frame

- Corner frame, 2.0 mm thick
- Door 3-sided with circumferential seal
- Counter frame attached with exposed masonry installation
- Block frame attached with special SR3 fastenings with M12 VA cylinder head screw

Special frame equipment

Counter frame, U frame or block frame



Fire-resistant as per EN 1634-1 (DIN 4102)



Sound-insulated as per EN 10140/ EN 717-1 up to RW 42 dB¹¹



Burglary-resistant according to LPS 1175 Issue 8 Security Rating D10¹¹



Pressure-resistant as per BS EN 12211 pressure 7000Pa max





"TECKENTRUP" 62-1/2 SECURE A

- THIN REBATE
- ALSO IN STAINLESS STEEL
- FOR INDOOR USE
- THERMAL INSULATION 1-LEAF: UD = 1,6 W/(m2k) / 2-LEAF: UD = 1,8 W/(m2k)

Size range

Modular dimension, 1-leaf:

Width: 500 - 1375 mm

500 - 2500 mm Height:

Modular dimension, 2-leaf:

Width: 1000 - 2500mm Height: 500 - 2500 mm

Installation in

- Masonry, min. 115 mm
- Concrete, min. 100 mm
- Clad steel and wooden supports F60

Additional equipment

Fire resistant up to El, 60 / E120 Sound insulation:

- 1-leaf: 44dB max. 1375 x 2500 mm Sound insulation:
- 2-leaf: 38dB max. 2750 x 2750 mm Pressure load:
- up to max 2000/1200 Pa² (single leaf /double leaf)

Door leaf

- Double-skinned (thin rebate)
- Door rebated on 3 sides
- Door leaf thickness: 62 mm
- Panel thickness: 1.0 mm
- Security bolt: per leaf at least 1

Surface

Door leaf and frame galvanised, powder-coated and primed

Frame

- Corner frame, 2.0 mm thick
- Door with 3-sided circumferential seal
- Counter frame attached with exposed masonry installation
- Block frame

Special frame equipment

Counter frame, U frame or block frame

Special equipment

- Top door closer as per EN 1154
- Anti-panic function pursuant to EN179
- Anti-panic function pursuant to EN 1125 (double panic)



as per EN 1634-1 (DIN 4102)



Sound-insulated as per EN 10140/ EN 717-1 up to RW 44 dB¹⁾



Issue 1 Security Rating A¹⁾

Pressure-resistant as per BS EN 12211 according to LPS 2081 pressure 2000Pa max





"TECKENTRUP" 62-1/2 SECURE B

- BULLET-PROOF AS PER DIN EN 1522 (FB4)
- THIN REBATE
- ALSO IN STAINLESS STEEL
- FOR INDOOR USE
- THERMAL INSULATION 1-LEAF: UD = 1,6 W/(m2k) / 2-LEAF: UD = 1,8 W/(m2k)

Size range

Modular dimension, 1-leaf:

Width: 500 – 1500 mm

Height: 2000 – 3000 mm

Modular dimension, 2-leaf:

Width: 1000 - 3000 mm Height: 2000 - 3000 mm

Installation in

- Masonry, min. 115 mm
- Concrete, min. 100 mm
- Clad steel and wooden supports F60

Additional equipment

Fire resistant up to El, 90

Sound insulation:

• 1-leaf: 37dB max. 3000 x 3000 mm

Sound insulation:

- 2-leaf: 38dB max. 3000 x 3000 mm
- Pressure load:
- up to max 2000/1200 Pa² (single leaf /double leaf)

Door leaf

- Double-skinned (thin rebate)
- Door rebated on 3 sides
- Door leaf thickness: 62 mm
- Panel thickness: 1.0 mm
- Security bolt: per leaf at least 1

Surface

Door leaf and frame galvanised, powder-coated and primed

Special equipment

- Installed with Mico Tindall security lock (double leaf)
- Installed with KFV security lock (single leaf)
- Three point locking system on single and double leaf
- Top door closer as per EN 1154
- Anti-panic function pursuant to EN179
- Anti-panic function pursuant to EN 1125 (double panic)

Frame

- Corner frame, 2.0 mm thick
- Door with 3-sided circumferential seal
- Counter frame attached with exposed masonry installation
- Block frame

Special frame equipment

Counter frame, U frame or block frame



Fire-resistant as per EN 1634-1 (DIN 4102)



Sound-insulated as per EN 10140/ EN 717-1 up to RW 38dB¹⁾



۵

 Burglary-resistant
 Pressure

 according to LPS 2081
 as per BS

 Issue 1 Security
 pressure

 Rating B¹¹



Pressure-resistant as per BS EN 12211 pressure 2000 Pa max



ALWAYS MATCHES YOUR TASTE

Teckentrup doors are delivered with a primer coating in grey-white, similar to RAL 9002. Optional are powder end coatings in accordance with RAL colour map or wooden decorations (technical clarification required).



SPECIAL ACCENT WITH STAINLESS STEEL

Stainless steel doors are especially dazzling. The representative patterns, matching lever handle sets and handles create a modern, aesthetic room design. Stainless steel doors are also used in areas with special hygienic requirements.



Stainless steel, polished (240er core)

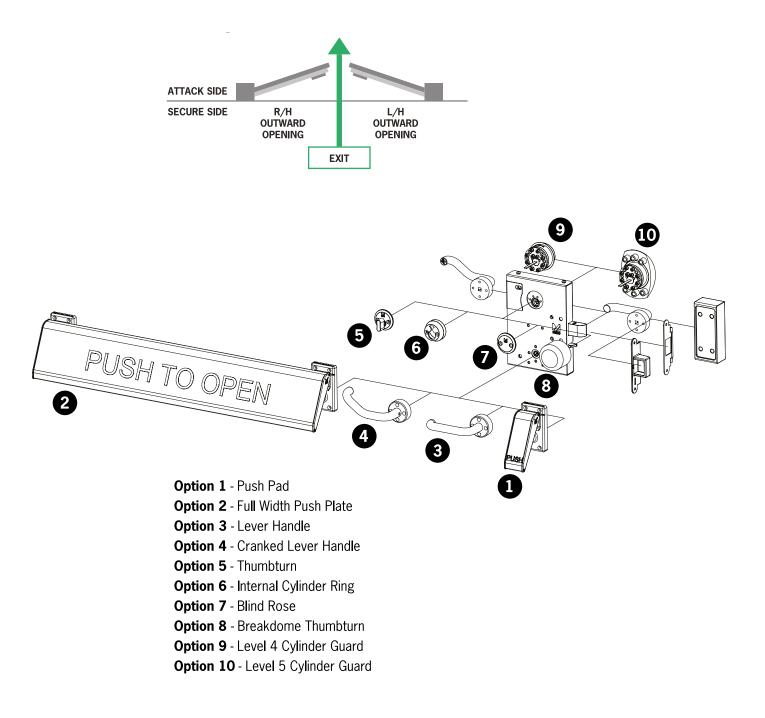


Stainless steel, circle-polished (marbled)

26

HANDING

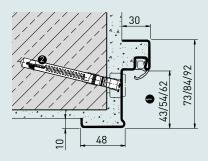
Our doors are equipped with the most approved single-point and multi-point lockings for high security applications. The lockings offer a robust high security solution for even the harshest environments. Tested and approved on selected single and double doorsets to LPS 1175. Panic Escape functions are also boasted which carry the latest BS EN 179 and BS EN 1125 accreditations.







Corner frame for 62er doors, wall plug assembly



- 1. Depends on door leaf thickness and rebate construction
- 2. Installation with frame anchor possible (excluded T60, T90)

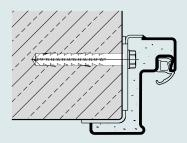
Quick and concealed installation with adjustable screws and only one fastening point.







Weld installation with sliding anchor (exposed masonry)

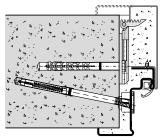


Preferred for use with Secure 1, A, 2, B

CORNER/COUNTER FRAME

Corner/counter frame for 62 mm doors Wall plug installation with slide anchor (masonry/concrete)

Depends on door leaf thickness and rebate construction



Wall plug and hinged anchor installation (exposed

masonry/autoclaved aerated concrete walls)

Concealed installation of the counter frame with special fold anchor





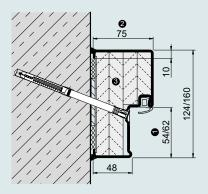


Preferred for use with Secure 1, A, 2, B





Type 4.1 Wall plug assembly with plaster filling (masonry/autoclaved aerated concrete)



- 1. Depends on door leaf thickness and rebate construction
- 2. For block frame Type 4.2 = 100 mm
- 3. Factory infill optional

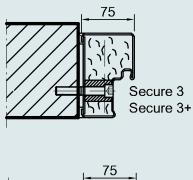
Quick and easy installation of a block frame Type 4.1 with factory infill

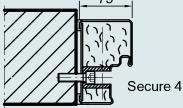






Type 4.1 Flush installation (specific fixings for certain levels of security)





Preferred for use with Secure 3, 3+, 4

PROFESSIONAL I DATA SHEET

Main qualification															
DOOR NAME		62-1/2 Secure 1		62-1/2 Secure 2		62-1/2 Secure 3		62-1/2 Secure 3+		62-1/2 Secure 4		62-1/2 Secure A		62-1/2 Secure B	
Number of leaves		Single- leaf	Double- leaf	Single- leaf	Double- leaf	Single- leaf	Double- leaf	Single- leaf	Double- leaf	Single- leaf	Double- leaf	Single- leaf	Double- leaf	Single- leaf	Double leaf
Product on pages		ХХ	XX	ХХ	ХХ	ХХ	XX	xx	хх	хх	хх	xx	хх	хх	ХХ
ADDITIONAL QUALI	FICATIONS, STANDARD														
Heat insulation (W/r	m2k)	1,6	1,8	1,6	1,8	1,6	1,8	1,6	1,8	1,6	1,8	1,6	1,8	1,6	1,8
ADDITIONAL QUALI	FICATIONS WITH APPRO	PRIATE EQU	IPMENT												
Fire protection		•		A	•	•	A	•	•	•	A	•	•	•	•
Smoke protection		•		•	•	•		•	•	•		•	•	•	•
Sound insulation (dl	B)	up to 44	up to 37	up to 44	up to 44	42*	41*	42*	41*	42*	41*	up to 44	up to 37	up to 37	up to 3
Anti-burglary chara	cteristics	A1	A1	B3	B3	C5	C5	D5	D5	D10	D10	А	А	в	в
Outdoor use		_	-	_	-	_	-	-	_	-	_	-	_	-	-
Pressure (Pa)		•		•	•	•			•	•	•		•		
Bullet proof		_	_		_		_	•	_		_	_	_		_
DOOR LEAF															
Leaf thickness (mm)	62	62	62	62	62	62	62	62	62	62	62	62	62	62
Panel thickness (mm)	primed	1/1.5	1/1.5	1/1.5	1/1.5	1,5	1,5	1.5	1,5	1,5	1,5	1/1.5	1/1.5	1/1.5	1/1.5
	Stainless steel	1	1	1	1	1	1	1	1	1	1	1	1	1	1
Rebate	Thin rebate			•	•	•	•	•			•	-		-	
	Thick rebate		-	-	-	-	_	_	_						
		-	-	-	-	-			-	-	-	-	-	-	-
	flush	-	-	-	-	-	-	-	-	-	-	-	-	-	-
Glazing possible		•	A	•	•	•	•	•	•	•	•		^	▲	•
Upper casing/top lig	ght possible	-	-	-	-	-	-	-	-	-	-	-	-	-	-
FRAME VARIANTS															
Corner frame			•	•		•		•			•	•		•	
Counter frame		•	•	•	•	•	•	•	•	•	•	•		•	
Closed frame		•	•	•	•	•		•	•	•	•	•		•	
Block frame		•	•		•	•	•	•	•	•	•	•		•	•
INSTALLATION IN															
Masonry		•	•	•	•	•	•	•	•	•	•	•		•	
Concrete		•	•	•	•	•	•	•	•	•	•	•		•	•
Aerated concrete		-	-	•	•	•	•	-	-	•	•	-		-	-
Lightweight partitio	n	-	-	-	-	-	-	-	-	-	-	-	-	-	-
BASIC DIMENSION ((MM)														
Width	minimum	500	1000	500	1000	500	1000	500	1000	500	1000	500	1000	500	1000
	maximum	1375	2500	1500	3000	1500	4134	1500	4134	1500	4134	1375	2500	1500	3000
	minimum	500	500	2000	2000	2000	2000	2000	2000	2000	2000	500	500	2000	2000
Height	maximum	2500	2500	3000	3000	4167	4167	4167	4167	4167	4167	2500	2500	3000	3000
	th upper casing														





DESIGN I SECURITY I SERVICE

Professional solutions

We provide customised solutions for your individual requirements. With our security, sound protection, multi-purpose and internal doors, you can count on more design, security and service.

WWW.TECKENTRUP.BIZ

We are happy to help.

